PMEX UPDATE





The scrip is trading below its 50 DMA. The RSI resides at 40.

B otta	GOLD			SELL			
10s sce.e	GOLD	RISK	Entry	Stoploss	Take Profit		
****	1,986.00	-0.42%	2000 - 1994	2,007.8	1980 - 1977.5		

The scrip is trading above its 200 DMA. The RSI resides at 61.

DREDIT	PLATINUM 🦲		SELL				
PLATINUM SOUL	PLATINON	RISK	Entry	Stoploss	Take Profit		
000000	937.6	-0.64%	944.7 - 941	946.85	932 - 930		


The scrip is trading above its 200 DMA. The RSI resides at 59.

COPPER	MERICA	BUY			
COPPER	RISK	Entry	Stoploss	Take Profit	
3.64	-0.28%	3.634 - 3.6377	3.61	3.6629 - 3.6746	


The scrip is somehow risky as it is trading near to its 200MA (4-hourly). The RSI resides at 51.

Entry Stoploss Take Profit	DOW	-0.18%	BUY				
33.076 -0.18% 33028_33069 32.887 32226_32311	DOW		Entry	Stoploss	Take Profit		
33020 - 33009 32,007 33220 - 33311	33,076		33028 - 33069	32,887	33226 - 33311		

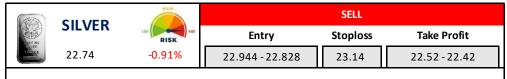
The index is trading below its 50 MA (4-hourly). The RSI resides at 40.



The scrip is trading below its 50 MA (4-hourly). The RSI resides at 41.




The scrip is trading above its 50 DMA. The RSI resides at 71.



The scrip is trading above its 200MA (4-hourly). The RSI resides at 56.



The scrip is trading below its 50MA (4-hourly). The RSI resides at 35.



The index is trading below its 200 DMA. The RSI resides at 38.

Take Profit

80.7 - 80.5

Abbasi and Company (Private) Limited

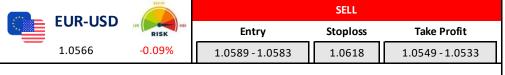
PMEX UPDATE







The index is trading below its 50 MA (4-hourly). The RSI resides at 40.



CDD LICD	RISK -0.13%	SELL				
GBP-USD		Entry	Stoploss	Take Profit		
1.2136		1.2164 - 1.2151	1.2203	1.2122 - 1.2091		
_	<u> </u>	<u> </u>	<u> </u>			

The scrip is trading below its 50 MA (4-hourly). The RSI resides at 47.

The scrip is trading below its 50 MA (4-hourly). The RSI resides at 49.

Major Headlines

Oil rises ahead of Fed meeting as Middle East conflict persists

Oil prices edged up in early Asian trade on Wednesday ahead of key global central bank meetings this week including the The Dow closed higher Tuesday on the final day of trade for U.S. Federal Reserve, as the market also closely watched the latest developments in the Israel-Hamas conflict. January crude futures rose 0.3%, or 28 cents, to \$85.30 a barrel by 0330 GMT, after falling more than 1% on Tuesday. Brent December futures settled 4 cents lower at \$87.41 a barrel see more...

Gold and silver prices steady amid geopolitical tensions and USD/JPY retreats from the yearly high, hovers above 151.00 upcoming central bank meetings

Investors are closely monitoring the central bank meetings scheduled for this week, particularly the US Federal Reserve's policy outlook. This scrutiny comes as geopolitical tensions between Israel and Hamas have bolstered gold prices around \$2,000, setting bullion on track for an 8% rise see more...

monthly loss; Fed eyed

October, as investors digested a raft of corporate earnings, but stocks couldn't avoid racking up a third-straight loss for the maintaining the current interest rate at 5.5% in November's first time since March 2020. The Dow Jones Industrial Average gained 0.4% or 123 points, and the S&P 500 rose 0.6%, and the Nasdag gained 0.5%. see more...

USD/JPY trades around 151.20 during the Asian session on Wednesday, pulling back from the yearly high marked after the Bank of Japan (BoJ) removed the 1% ceiling for the 10-year government bond yield on Tuesday. Following the adjustment to the yield curve control (YCC), BoJ Governor Kazuo Ueda adopted a notably dovish see more...

Stock Market Today: Dow ends higher, but can't escape 3rd EUR/USD Price Analysis: Hovers above the 1.0550 key level ahead of Fed decision

> EUR/USD consolidates ahead of the Federal Open Market Committee (FOMC) policy decision with the expectation of meeting. The pair trades lower near 1.0570 during the Asian session on Wednesday. The Eurozone Harmonised Index of Consumer Prices (HICP) exhibited a significant see more...

GBP/USD remains on the defensive below 1.2150, Fed, BoE rate decisions eyed

The GBP/USD pair remains on the defensive during the early Asian session on Wednesday. The major pair faces rejection near the 1.2200 mark. Market players await the highly anticipated Federal Open Market Committee (FOMC) policy meeting on Wednesday see more...

Abbasiand Company (Private) Limited

ECONOMIC CALENDAR

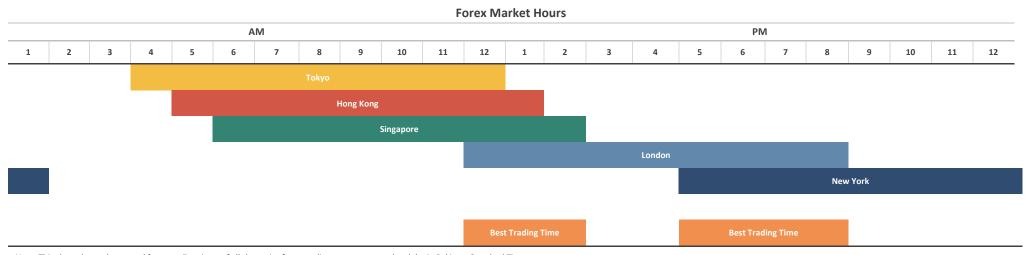


Event	Dates	Time	Currency	Importance	Actual	Forecast	Previous
CPI (YoY) (Oct)	31-Oct-23	3:00 PM	EUR	High Volatility	2.90%	3.20%	4.30%
CB Consumer Confidence (Oct)	31-Oct-23	7:00 PM	USD	High Volatility	102.6	100	103
ADP Nonfarm Employment Change (Oct)	1-Nov-23	5:15 PM	USD	High Volatility		150K	89K
ISM Manufacturing PMI (Oct)	1-Nov-23	7:00 PM	USD	High Volatility		49	49
ISM Manufacturing Prices (Oct)	1-Nov-23	7:00 PM	USD	High Volatility		44.5	43.8
JOLTs Job Openings (Sep)	1-Nov-23	7:00 PM	USD	High Volatility		9.270M	9.610M
Crude Oil Inventories	1-Nov-23	7:30 PM	USD	High Volatility			1.371M
FOMC Statement	1-Nov-23	11:00 PM	USD	High Volatility			
Fed Interest Rate Decision	1-Nov-23	11:00 PM	USD	High Volatility		5.50%	5.50%
FOMC Press Conference	1-Nov-23	11:30 PM	USD	High Volatility			
BoE Interest Rate Decision (Nov)	2-Nov-23	5:00 PM	GBP	High Volatility		5.25%	5.25%
Initial Jobless Claims	2-Nov-23	5:30 PM	USD	High Volatility		210K	210K
Average Hourly Earnings (MoM) (Oct)	3-Nov-23	5:30 PM	USD	High Volatility		0.30%	0.20%
Nonfarm Payrolls (Oct)	3-Nov-23	5:30 PM	USD	High Volatility		188K	336K
Unemployment Rate (Oct)	3-Nov-23	5:30 PM	USD	High Volatility		3.80%	3.80%
S&P Global Services PMI (Oct)	3-Nov-23	6:45 PM	USD	High Volatility		50.9	50.1
ISM Non-Manufacturing PMI (Oct)	3-Nov-23	7:00 PM	USD	High Volatility		53	53.6
ISM Non-Manufacturing Prices (Oct)	3-Nov-23	7:00 PM	USD	High Volatility			58.9

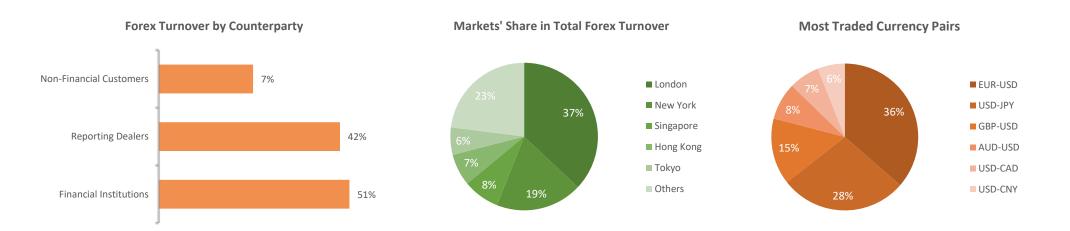
Abbasiand Company (Private) Limited

FOREX MARKETS' STATISTICS





Note: This chart shows the normal forex trading times of all the major forex trading centers across the globe in Pakistan Standard Time.



Sources: ACPL Research, Forexmarkethours, Dailyfx, Ig

Abbasiand Company (Private) Limited

DISCLAIMER

This report has been prepared by Abbasi and Company (Private) Limited and is provided for information purposes only. Abbasi and Company (Private) Limited (ACPL) is engaged in brokerage business of commodities futures in Pakistan and to provide the trading/ execution facility on Pakistan Mercantile Exchange (PMEX). There is risk of loss in trading in derivatives (futures). The author, directors and other employees of Abbasi and Company (Private) Limited and its affiliates cannot be held responsible for any loss in trading. Futures; futures on margin carries a high level of risk and may not be suitable for all investors. The high degree of leverage can work against the investor/ traders. Before deciding to invest in Commodity derivatives, you should carefully consider your investment objectives, level of experience, and risk appetite. The possibility exists that you could sustain a loss of some or all of your initial investment and therefore you should not invest money that you cannot afford to lose. You should be aware of all the risks associated with futures trading in commodities and other financial products. We take no responsibility for any loss made in investment on any instruments through us. In any event Abbasi and Company (Private) Limited, its affiliates, agents will not be liable to anyone for any loss made or action taken for investment/ trading. Abbasi and Company (Private) Limited, its affiliates, directors and employees cannot be held responsible for any loss in trading due to any problem in connectivity; failure of system; technical problem in the software or any other reason whatever.

All the reports/ recommendations/ trading calls/ opinions are advisory in nature and contains the opinions of the author, which are not to be construed as investment advices. The author, directors and other employees of Abbasi and Company (Private) Limited and its affiliates cannot be held responsible for the accuracy of the information presented herein or for the results of the positions taken based on the opinion

Derivatives trading involve substantial risk. The valuation of the underlying may fluctuate, and as a result, clients may lose their entire original investment. In no event should the content of this research report be construed as an express or an implied promise, guarantee or implication by, or from, Abbasi and Company (Private) Limited that you will profit or that losses can, or will be, limited in any manner whatsoever. Past results are no indication of future performance. The information provided in this report is intended solely for informative purposes and is obtained from sources believed to be reliable. Information is in no way guaranteed. No guarantee of any kind is implied or possible where projections of future conditions are attempted. Investments in securities market are subject to market risks, read all the related documents carefully before investing.

All rights reserved by Abbasi and Company (Private) Limited. This report or any portion hereof may not be reproduced, distributed, or published by any person for any purpose whatsoever. Nor can it be sent to a third party without prior consent of Abbasi and Company (Private) Limited. Action could be taken for unauthorized reproduction, distribution, or publication.

The research analyst, primarily involved in the preparation of this report, certifies that (1) the views expressed in this report accurately reflect his/her personal views about the subject commodity/index /currency pair and (2) no part of his/her compensation was, is or will be directly or indirectly related to the specific recommendations or views expressed in this report.

DISCLOSURE

Following exchange rates are used to convert investment and profit values:

- USD/PKR: 281.47

JPY/PKR: 1.88

To arrive at our Target Price, Abbasi & Company (Private) Limited uses following methods:

- Technical Analysis
- Fundamental Analysis

Furthermore, profit and returns are inclusive of all expenses including PMEX Fee, ACPL Fee & Sales Tax

RESEARCH DISSEMINATION POLICY

Abbasi & Company (Private) Limited endeavors to make all reasonable efforts to disseminate research to all eligible clients in a timely manner through either physical or electronic distribution such as email, fax mail etc. Nevertheless, all clients may not receive the material at the same time.

PREPARED BY

Haroon Abdul Razzaq Phone: (+92) 42 38302028 Ext: 116

EXI: TIO

Email: haroon@abbasiandcompany.com

RESEARCH DEPARTMENT

6 - Shadman, Lahore Phone: (+92) 42 38302028; Ext: 116, 117 Email: research@abbasiandcompany.com web: www.abbasiandcompany.com

HEAD OFFICE

6 - Shadman, Lahore Phone: (+92) 42 38302028 Email: support@abbasiandcompany.com web: www.abbasiandcompany.com